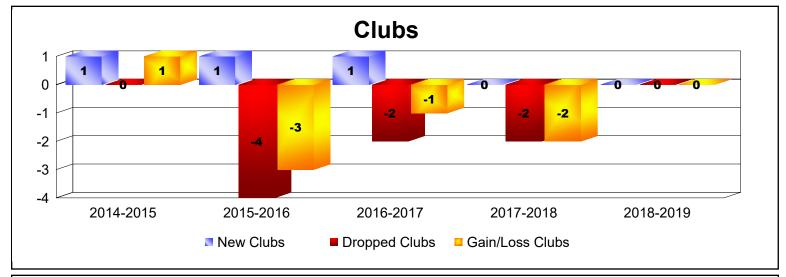
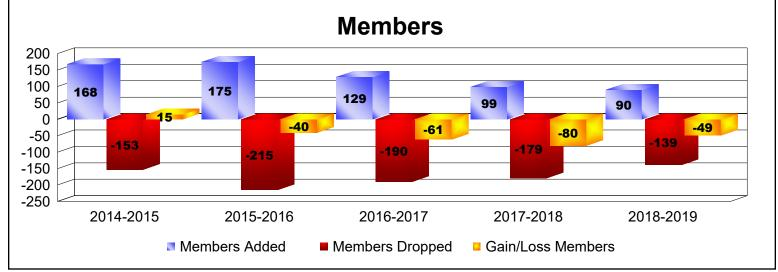
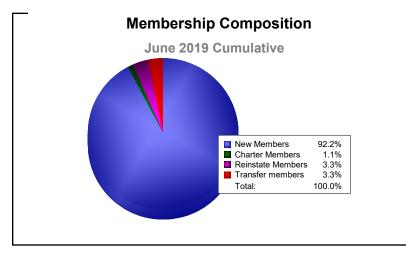
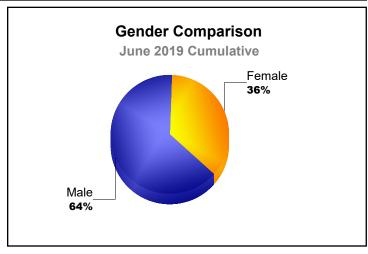
District 202 M As of June 2019 Cumulative

Year	New Clubs	Dropped Clubs	Gain/ Loss Clubs	New Members	Charter Members	Reinstate Members	Transfer Members	Total Member Added	Total Members Dropped	Gain/ Loss Members
2014-2015	1	0	1	126	29	6	7	168	-153	15
2015-2016	1	-4	-3	122	24	3	26	175	-215	-40
2016-2017	1	-2	-1	85	25	2	17	129	-190	-61
2017-2018	0	-2	-2	81	1	5	12	99	-179	-80
2018-2019	0	0	0	83	1	3	3	90	-139	-49
Average	1	-2	-1	99	16	4	13	132	-175	-43









MBR0065 Page 1 of 1 10/23/2019 1:29:21PM